

TommaTech Wi-Fi Dongle User Manual

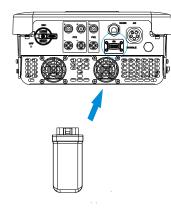
Read this user manual carefully prior to use.
V2212.14

1. INSTALLATION

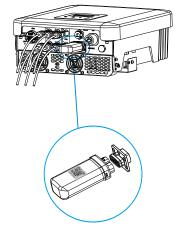


Ensure all power has been turned off at least 5 minutes prior to installation.

Remove the cover of DONGLE port at the bottom of the inverter. Ready to install your TommaTech Wi-Fi Dongle.



Plug the TommaTech Wi-Fi Dongle into the correct port of inverter.



Note that the side with the QR code is on the top and the direction of the button should be the same.

2. MONITORING

> TommaTech Registration

Step 1: Use your smart phone to scan below QR code or search for the keyword "TommaTech" in browser to download the Monitoring App.





Step 2: Touch the Setting button at upper left corner of the Monitoring App to choose language.

Step 3: Touch "Create a new account" at the bottom of Monitoring App.

Step 4: Type in or scan the Registration

No. and type in other information
to complete the registration.





Wi-Fi Connection

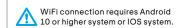
Step 1: Login your account and turn to Account page in the app.

Step 2: Click "Wi-Fi Connection".



Step 3: Type in or scan the Registration No. of the TommaTech . Then touch Next and agree to Join the network of the TommaTech.





www.tommatech.de

02 03 04

Step 4: Type in your home Wi-Fi SSID and password, then Setting. *5GHz Wi-Fi is unavailable for now.



Step 5: Wi-Fi setting successes.

*Check more Wi-Fi setting information on www.tommatech-portal.de/

Local Mode

Use your smart phone to connect the TommaTech Wi-Fi signal (Wifi_SXxxx xxxxx). Then touch Local and type in password (initially same as the Registration No.) to access the Local Mode in the Monitoring App.



Monitoring Website

Step 1: Ensure that your computer or laptop is connected to a network.

Step 2: Open a browser and enter www.tommatech-portal.de/

Step 3: Select your display language and read the User guide, then create a new account.



Step 4: Complete registration, login, add site and other related operations.

SAFETY INSTRUCTIONS

- · Prior to installation, ensure all power going to the inverter has been cut off.
- · Keep away from flammable, explosive materials.
- Do not dismantle or scrap by force.
- · Children should be supervised to ensure that they do not play with this appliance.



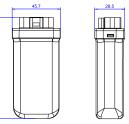
Indicates that the product must not be processed with household waste. It must be brought to an electric and electronic waste collection point for recycling and disposal. By ensuring the appropriate disposal of this product you also help in preventing ootentially negative consequences for the

environment and human health. The recycling of materials helps preserve our natural resources. For further information regarding the recycling of this product, please contact your municipality, local waste disposal center or the store where the products was purchased.

TECHNICAL DATA

Product Name	TommaTech Wi-Fi Dongle
Supply Voltage	5V DC
Rated Power	1.3 W
EIRP Power	17.41 dBm(Measured Max. Average
Frequency	2.4 GHz
Antenna Gain	3 dBi
Antenna Type	IPEX
Degree of Protection	IP 65
Operating Temperate	-40~85 °C
Wireless Mode	802.11 b/g/n
Weight	<107a

APPEARANCE AND DIMENSIONS



WARRANTY REGULATION AND LIABILITY

Terms and Conditions

TommaTech grants a standard 24-month warranty. The terms of this warranty begin from the date marked on the purchase invoice. TommaTech will only perform warranty service when the faulty unit is returned to TommaTech along with a copy of the invoice and proof of purchase issued by the dealer. In addition, the type label of the unit must be fully legible. If these requirements are not fulfilled, TommaTech reserves the right to deny warranty service.

Exclusion of Liability

Warranty claims are excluded for direct or indirect damage due to:

- · Use of unit in ways not intended, improper or substandard installation, improper operation and unauthorized modification to the units, or repair attempts.
- · Missing warranty card and serial number.
- · Operating the units with defective protective equipment.
- · Influence of foreign objects and force majeure.
- Inadequate ventilation.
- · Non-observance to relevant safety instructions.

PROOF OF PURCHASE

Retain this page as proof of your purchase. See warranty registration notice for more details.

Name	Country
Phone Number	Zip Code
Email	
Address	
Product Serial Number	
Date of Commissioning	
Installation Company Name	

Date of Delivery
Signature

TommaTech GmbH ADD Angerlweg 14 - 85748 Garching Tel +49 89 125036860 EMAIL mail@tommtach.com WEB www.tommatech.de



